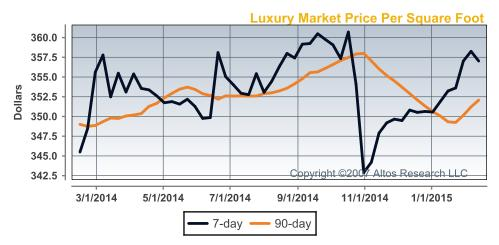


# **ILHM Luxury Housing Report**

Monday February 16, 2015

ILHM Luxury Market Profile							
ILHM National Luxury Con	\$ 1,2	\$ 1,288,127 🛑 🛶					
Asking Price per Square F		\$ 357					
Average Days on Market		174 👚					
Total Inventory		19,432					
Percent of Properties with	ase	30 %					
Percent Relisted (reset DC		11 %					
Percent Flip (price increas		5 %					
New Listings		1,634					
Absorbed This Week		1,280					
Median House Size (sq ft)		3,697					
Median Lot Size		0.50 - 1	0.50 - 1.0 acre				
Median Age		27					
Altos Research Value Statistics							
Market Action Index	Cool. Bu	yer's Market	29 🛑 🛶				





## THIS WEEK

The ILHM National Report this week looked at 19432 luxury homes on the market. The ILHM Luxury Composite Price this week is \$1,288,126. These homes have been on the market for an average of 174 days.

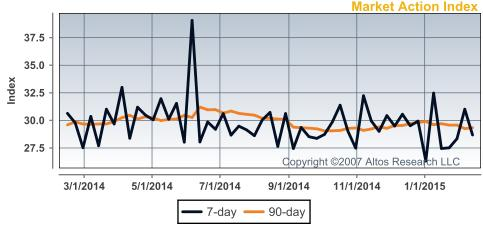
The Market Action Index measures available supply relative to the current level of demand. Index value above 30 indicates conditions favor the seller. See the section below for full details.

## PRICE

Luxury home prices across the ILHM
National sample have stayed relatively
stable in recent weeks. This week
median price is \$1,288,126.

## PRICE PER SOUARE FOOT

Price per square foot gives us a view to changes in how luxury homes are valued as well as how they're being constructed. Currently median price per square foot in the luxury homes is \$352.



The Market Action Index (MAI) illustrates the balance between supply and demand using a statistical function of the current rate of sale versus current inventory.

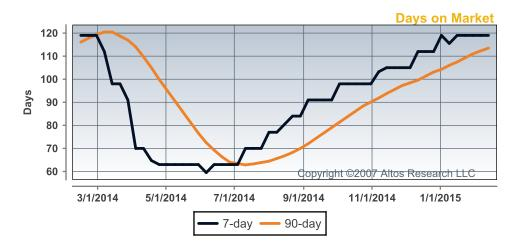
An MAI value greater than 30 typically indicates a "Seller's Market" (a.k.a. "Hot Market") because demand is high enough to quickly consume available supply. A hot market will typically cause prices to rise. MAI values below 30 indicate a "Buyer's Market" (a.k.a. "Cold Market") where the inventory of already-listed homes is sufficient to last several months at the current rate of sales. A cold market will typically cause prices to fall.

## **SUPPLY AND DEMAND**

Residential prices are a function of supply and demand, and market conditions can be characterized by analyzing those factors. Watch this index for sustained trends and an early view on coming price changes.

The ILHM National market is currently in the Buyer's Market zone (below 30), though not strongly so. The Market Action Index stands this week at 29 so luxury buyers should expect to find reasonable levels of selection.





#### INVENTORY

This chart illustrates the total number of homes in the ILHM sample each week. These are homes on the market for at least \$500,000 in the top 10 zip codes for 31 major metro markets around the county.

## DAYS ON MARKET (DOM)

The properties have been on the market for an average of 174 days.

# LUXURY BY REGION

A look at the local luxury markets around the country.

ILHM Atlanta       \$873,963       4,370       828       48       66       157         ILHM Austin       \$825,793       3,600       813       45       57       166         ILHM Baltimore       \$856,236       4,174       254       11       17       186         ILHM Chorson       \$2,157,939       5,032       268       11       21       184         ILHM Chorson       \$1,526,287       4,443       817       24       42       228         ILHM Cleveland       \$513,228       4,367       254       11       15       178         ILHM Dallas       \$1,013,907       4,387       795       53       68       143       14         ILHM Denver       \$1,001,755       4,602       510       33       48       184       184         ILHM Detroit       \$676,472       3,692       324       14       21       214       14         ILHM Houston       \$1,257,829       3,987       663       44       59       131       143       14         ILHM Las Vegas       \$374,363       2,397       495       31       31       143       14         ILHM New York       \$2,297,263       4,155	Metro Market	Luxury Price	Med. Sqft	Inven.	New List.	Absor bed	Avg. MAI DoM Trend
ILHM Baltimore       \$ 856,236       4,174       254       11       17       186         ILHM Boston       \$ 2,157,939       5,032       268       11       21       184         ILHM Chicago       \$ 1,526,287       4,443       817       24       42       228         ILHM Clicago       \$ 1,526,287       4,443       817       24       42       228         ILHM Cleveland       \$ 513,228       4,367       254       11       15       178         ILHM Dallas       \$ 1,013,907       4,387       795       53       68       143         ILHM Denver       \$ 1,001,755       4,602       510       33       48       184         ILHM Detroit       \$ 676,472       3,692       324       14       21       214         ILHM Houston       \$ 1,257,829       3,987       663       44       59       131         ILHM Las Vegas       \$ 374,363       2,397       495       31       31       143         ILHM New York       \$ 2,297,263       4,155       274       9       12       160         ILHM New York       \$ 2,297,263       4,155       274       9       12       160	ILHM Atlanta	\$ 873,963	4,370	828	48	66	157 🛑 🛶
ILHM Boston       \$ 2,157,939       5,032       268       11       21       184         ILHM Charlotte       \$ 565,703       3,045       365       16       25       157         ILHM Chicago       \$ 1,526,287       4,443       817       24       42       228         ILHM Cleveland       \$ 513,228       4,367       254       11       15       178         ILHM Dallas       \$ 1,013,907       4,387       795       53       68       143         ILHM Denver       \$ 1,001,755       4,602       510       33       48       184         ILHM Denver       \$ 1,001,755       4,602       510       33       48       184         ILHM Honolulu       \$ 1,370,756       2,541       559       29       32       165         ILHM Las Vegas       \$ 374,363       2,397       495       31       31       143         ILHM Los Angeles       \$ 3,058,738       3,709       849       60       77       153         ILHM New York       \$ 2,297,263       4,155       274       9       12       160         ILHM Philadelphia       \$ 1,111,776       3,938       319       8       17       250	ILHM Austin	\$ 825,793	3,600	813	45	57	166 <table-cell-rows></table-cell-rows>
ILHM Charlotte	ILHM Baltimore	\$ 856,236	4,174	254	11	17	186
ILHM Chicago	ILHM Boston	\$ 2,157,939	5,032	268	11	21	184
ILHM Cleveland       \$513,228       4,367       254       11       15       178         ILHM Dallas       \$1,013,907       4,387       795       53       68       143         ILHM Washington       \$1,823,431       4,484       697       35       60       169         ILHM Detroit       \$676,472       3,692       324       14       21       214         ILHM Honolulu       \$1,370,756       2,541       559       29       32       165         ILHM Las Vegas       \$374,363       2,397       495       31       31       143         ILHM Los Angeles       \$3,058,738       3,709       849       60       77       153         ILHM New York       \$2,297,263       4,155       274       9       12       160         ILHM Philadelphia       \$1,111,776       3,938       319       8       17       250         ILHM Phoenix       \$935,815       3,545       2987       146       116       176         ILHM Salt Lake       \$1,272,985       4,534       540       24       36       186         ILHM San Diego       \$2,220,322       3,825       1009       68       85       165	ILHM Charlotte	\$ 565,703	3,045	365	16	25	157 <table-cell-rows></table-cell-rows>
ILHM Dallas	ILHM Chicago	\$ 1,526,287	4,443	817	24	42	228 🛑 🛶
ILHM Washington       \$ 1,823,431       4,484       697       35       60       169         ILHM Derver       \$ 1,001,755       4,602       510       33       48       184         ILHM Detroit       \$ 676,472       3,692       324       14       21       214         ILHM Honolulu       \$ 1,370,756       2,541       559       29       32       165         ILHM Houston       \$ 1,257,829       3,987       663       44       59       131         ILHM Las Vegas       \$ 374,363       2,397       495       31       31       143         ILHM Los Angeles       \$ 3,058,738       3,709       849       60       77       153         ILHM New York       \$ 2,297,263       4,155       274       9       12       160         ILHM Philadelphia       \$ 1,111,776       3,938       319       8       17       250         ILHM Phorland       \$ 707,841       3,360       536       31       45       178         ILHM Raleigh-Durham       \$ 489,986       2,978       632       22       29       211         ILHM Sait Lake       \$ 1,272,985       4,534       540       24       36       186	ILHM Cleveland	\$ 513,228	4,367	254	11	15	178 <table-cell-rows></table-cell-rows>
ILHM Denver       \$ 1,001,755       4,602       510       33       48       184         ILHM Detroit       \$ 676,472       3,692       324       14       21       214         ILHM Honolulu       \$ 1,370,756       2,541       559       29       32       165         ILHM Houston       \$ 1,257,829       3,987       663       44       59       131         ILHM Los Angeles       \$ 374,363       2,397       495       31       31       143         ILHM Los Angeles       \$ 3,058,738       3,709       849       60       77       153         ILHM New York       \$ 2,297,263       4,155       274       9       12       160         ILHM Orlando       \$ 663,172       2,939       636       37       43       160         ILHM Philadelphia       \$ 1,111,776       3,938       319       8       17       250         ILHM Portland       \$ 707,841       3,360       536       31       45       178         ILHM Raleigh-Durham       \$ 489,986       2,978       632       22       29       211         ILHM San Diego       \$ 2,220,322       3,825       1009       68       85       165	ILHM Dallas	\$ 1,013,907	4,387	795	53	68	143 🛑 🛶
ILHM Detroit       \$ 676,472       3,692       324       14       21       214         ILHM Honolulu       \$ 1,370,756       2,541       559       29       32       165         ILHM Houston       \$ 1,257,829       3,987       663       44       59       131         ILHM Las Vegas       \$ 374,363       2,397       495       31       31       143         ILHM Los Angeles       \$ 3,058,738       3,709       849       60       77       153         ILHM Miami       \$ 2,703,404       4,081       1143       73       64       222         ILHM New York       \$ 2,297,263       4,155       274       9       12       160         ILHM Philadelphia       \$ 1,111,776       3,938       319       8       17       250         ILHM Phoenix       \$ 935,815       3,545       2987       146       116       176         ILHM Portland       \$ 707,841       3,360       536       31       45       178         ILHM Saleigh-Durham       \$ 489,986       2,978       632       22       29       211         ILHM Salt Lake       \$ 1,272,985       4,534       540       24       36       186	ILHM Washington	\$ 1,823,431	4,484	697	35	60	169 <table-cell-rows></table-cell-rows>
ILHM Honolulu       \$ 1,370,756       2,541       559       29       32       165         ILHM Houston       \$ 1,257,829       3,987       663       44       59       131         ILHM Las Vegas       \$ 374,363       2,397       495       31       31       143         ILHM Los Angeles       \$ 3,058,738       3,709       849       60       77       153         ILHM Miami       \$ 2,703,404       4,081       1143       73       64       222         ILHM New York       \$ 2,297,263       4,155       274       9       12       160         ILHM Philadelphia       \$ 1,111,776       3,938       319       8       17       250         ILHM Phoenix       \$ 935,815       3,545       2987       146       116       176         ILHM Portland       \$ 707,841       3,360       536       31       45       178         ILHM Saleigh-Durham       \$ 489,986       2,978       632       22       29       211         ILHM Salt Lake       \$ 1,272,985       4,534       540       24       36       186         ILHM San Francisco       \$ 3,265,579       3,930       120       11       15       134<	ILHM Denver	\$ 1,001,755	4,602	510	33	48	184 <table-cell-rows></table-cell-rows>
ILHM Houston       \$ 1,257,829       3,987       663       44       59       131         ILHM Las Vegas       \$ 374,363       2,397       495       31       31       143         ILHM Los Angeles       \$ 3,058,738       3,709       849       60       77       153         ILHM Miami       \$ 2,703,404       4,081       1143       73       64       222         ILHM New York       \$ 2,297,263       4,155       274       9       12       160         ILHM Philadelphia       \$ 1,111,776       3,938       319       8       17       250         ILHM Phoenix       \$ 935,815       3,545       2987       146       116       176         ILHM Portland       \$ 707,841       3,360       536       31       45       178         ILHM Raleigh-Durham       \$ 489,986       2,978       632       22       29       211         ILHM Salt Lake       \$ 1,272,985       4,534       540       24       36       186         ILHM San Diego       \$ 2,220,322       3,825       1009       68       85       165         ILHM Seattle       \$ 1,222,432       3,453       358       33       46       128	ILHM Detroit	\$ 676,472	3,692	324	14	21	214
ILHM Las Vegas       \$ 374,363       2,397       495       31       31       143         ILHM Los Angeles       \$ 3,058,738       3,709       849       60       77       153         ILHM Miami       \$ 2,703,404       4,081       1143       73       64       222         ILHM New York       \$ 2,297,263       4,155       274       9       12       160         ILHM Philadelphia       \$ 1,111,776       3,938       319       8       17       250         ILHM Phoenix       \$ 935,815       3,545       2987       146       116       176         ILHM Portland       \$ 707,841       3,360       536       31       45       178         ILHM Raleigh-Durham       \$ 489,986       2,978       632       22       29       211         ILHM Salt Lake       \$ 1,272,985       4,534       540       24       36       186         ILHM San Diego       \$ 2,220,322       3,825       1009       68       85       165         ILHM Seattle       \$ 1,222,432       3,453       358       33       46       128         ILHM Silicon Valley       \$ 2,846,360       3,395       181       21       31       1	ILHM Honolulu	\$ 1,370,756	2,541	559	29	32	165
ILHM Los Angeles       \$ 3,058,738       3,709       849       60       77       153         ILHM Miami       \$ 2,703,404       4,081       1143       73       64       222         ILHM New York       \$ 2,297,263       4,155       274       9       12       160         ILHM Orlando       \$ 663,172       2,939       636       37       43       160         ILHM Philadelphia       \$ 1,111,776       3,938       319       8       17       250         ILHM Phoenix       \$ 935,815       3,545       2987       146       116       176         ILHM Portland       \$ 707,841       3,360       536       31       45       178         ILHM Raleigh-Durham       \$ 489,986       2,978       632       22       29       211         ILHM Salt Lake       \$ 1,272,985       4,534       540       24       36       186         ILHM San Diego       \$ 2,220,322       3,825       1009       68       85       165         ILHM Seattle       \$ 1,222,432       3,453       358       33       46       128         ILHM Seilicon Valley       \$ 2,846,360       3,395       181       21       31       12	ILHM Houston	\$ 1,257,829	3,987	663	44	59	131 <table-cell-rows></table-cell-rows>
ILHM Miami       \$ 2,703,404       4,081       1143       73       64       222         ILHM New York       \$ 2,297,263       4,155       274       9       12       160         ILHM Orlando       \$ 663,172       2,939       636       37       43       160         ILHM Philadelphia       \$ 1,111,776       3,938       319       8       17       250         ILHM Phoenix       \$ 935,815       3,545       2987       146       116       176         ILHM Portland       \$ 707,841       3,360       536       31       45       178         ILHM Raleigh-Durham       \$ 489,986       2,978       632       22       29       211         ILHM Salt Lake       \$ 1,272,985       4,534       540       24       36       186         ILHM San Diego       \$ 2,220,322       3,825       1009       68       85       165         ILHM Seattle       \$ 1,222,432       3,453       358       33       46       128         ILHM Silicon Valley       \$ 2,846,360       3,395       181       21       31       123         ILHM Tampa       \$ 658,143       2,892       1082       57       53       173	ILHM Las Vegas	\$ 374,363	2,397	495	31	31	143 🛑 🛶
ILHM New York       \$ 2,297,263       4,155       274       9       12       160         ILHM Orlando       \$ 663,172       2,939       636       37       43       160         ILHM Philadelphia       \$ 1,111,776       3,938       319       8       17       250         ILHM Phoenix       \$ 935,815       3,545       2987       146       116       176         ILHM Portland       \$ 707,841       3,360       536       31       45       178         ILHM Raleigh-Durham       \$ 489,986       2,978       632       22       29       211         ILHM Salt Lake       \$ 1,272,985       4,534       540       24       36       186         ILHM San Diego       \$ 2,220,322       3,825       1009       68       85       165         ILHM San Francisco       \$ 3,265,579       3,930       120       11       15       134         ILHM Seattle       \$ 1,222,432       3,453       358       33       46       128         ILHM Silicon Valley       \$ 2,846,360       3,395       181       21       31       123         ILHM Tampa       \$ 658,143       2,892       1082       57       53       17	ILHM Los Angeles	\$ 3,058,738	3,709	849	60	77	153 <table-cell-rows></table-cell-rows>
ILHM Orlando       \$ 663,172       2,939       636       37       43       160         ILHM Philadelphia       \$ 1,111,776       3,938       319       8       17       250         ILHM Philadelphia       \$ 1,111,776       3,938       319       8       17       250         ILHM Philadelphia       \$ 1,111,776       3,938       319       8       17       250         ILHM Philadelphia       \$ 1,272,841       3,545       2987       146       116       176         ILHM Philadelphia       \$ 707,841       3,360       536       31       45       178         ILHM Raleigh-Durham       \$ 489,986       2,978       632       22       29       211         ILHM Salt Lake       \$ 1,272,985       4,534       540       24       36       186         ILHM San Diego       \$ 2,220,322       3,825       1009       68       85       165         ILHM San Francisco       \$ 3,265,579       3,930       120       11       15       134         ILHM Seattle       \$ 1,222,432       3,453       358       33       46       128         ILHM Silicon Valley       \$ 2,846,360       3,395       181       21 <t< td=""><td>ILHM Miami</td><td>\$ 2,703,404</td><td>4,081</td><td>1143</td><td>73</td><td>64</td><td>222</td></t<>	ILHM Miami	\$ 2,703,404	4,081	1143	73	64	222
ILHM Philadelphia       \$ 1,111,776       3,938       319       8       17       250         ILHM Phoenix       \$ 935,815       3,545       2987       146       116       176         ILHM Portland       \$ 707,841       3,360       536       31       45       178         ILHM Raleigh-Durham       \$ 489,986       2,978       632       22       29       211         ILHM Sacramento/Tahoe       \$ 863,502       2,748       341       19       32       186         ILHM Salt Lake       \$ 1,272,985       4,534       540       24       36       186         ILHM San Diego       \$ 2,220,322       3,825       1009       68       85       165         ILHM San Francisco       \$ 3,265,579       3,930       120       11       15       134         ILHM Seattle       \$ 1,222,432       3,453       358       33       46       128         ILHM Silicon Valley       \$ 2,846,360       3,395       181       21       31       123         ILHM Tampa       \$ 658,143       2,892       1082       57       53       173         ILHM Twin Cities       \$ 770,083       3,910       594       24       39	ILHM New York	\$ 2,297,263	4,155	274	9	12	160 🖶
ILHM Phoenix       \$ 935,815       3,545       2987       146       116       176         ILHM Portland       \$ 707,841       3,360       536       31       45       178         ILHM Raleigh-Durham       \$ 489,986       2,978       632       22       29       211         ILHM Sacramento/Tahoe       \$ 863,502       2,748       341       19       32       186         ILHM Salt Lake       \$ 1,272,985       4,534       540       24       36       186         ILHM San Diego       \$ 2,220,322       3,825       1009       68       85       165         ILHM San Francisco       \$ 3,265,579       3,930       120       11       15       134         ILHM Seattle       \$ 1,222,432       3,453       358       33       46       128         ILHM Silicon Valley       \$ 2,846,360       3,395       181       21       31       123         ILHM Tampa       \$ 658,143       2,892       1082       57       53       173         ILHM Twin Cities       \$ 770,083       3,910       594       24       39       188	ILHM Orlando	\$ 663,172	2,939	636	37	43	160 👉
ILHM Portland       \$ 707,841       3,360       536       31       45       178         ILHM Raleigh-Durham       \$ 489,986       2,978       632       22       29       211         ILHM Sacramento/Tahoe       \$ 863,502       2,748       341       19       32       186         ILHM Salt Lake       \$ 1,272,985       4,534       540       24       36       186         ILHM San Diego       \$ 2,220,322       3,825       1009       68       85       165         ILHM San Francisco       \$ 3,265,579       3,930       120       11       15       134         ILHM Seattle       \$ 1,222,432       3,453       358       33       46       128         ILHM Silicon Valley       \$ 2,846,360       3,395       181       21       31       123         ILHM Tampa       \$ 658,143       2,892       1082       57       53       173         ILHM Twin Cities       \$ 770,083       3,910       594       24       39       188	ILHM Philadelphia	\$ 1,111,776	3,938	319	8	17	250 <table-cell-rows></table-cell-rows>
ILHM Raleigh-Durham       \$ 489,986       2,978       632       22       29       211         ILHM Sacramento/Tahoe       \$ 863,502       2,748       341       19       32       186         ILHM Salt Lake       \$ 1,272,985       4,534       540       24       36       186         ILHM San Diego       \$ 2,220,322       3,825       1009       68       85       165         ILHM San Francisco       \$ 3,265,579       3,930       120       11       15       134         ILHM Seattle       \$ 1,222,432       3,453       358       33       46       128         ILHM Silicon Valley       \$ 2,846,360       3,395       181       21       31       123         ILHM Tampa       \$ 658,143       2,892       1082       57       53       173         ILHM Twin Cities       \$ 770,083       3,910       594       24       39       188	ILHM Phoenix	\$ 935,815	3,545	2987	146	116	176 <table-cell-rows></table-cell-rows>
ILHM Sacramento/Tahoe       \$ 863,502       2,748       341       19       32       186         ILHM Salt Lake       \$ 1,272,985       4,534       540       24       36       186         ILHM San Diego       \$ 2,220,322       3,825       1009       68       85       165         ILHM San Francisco       \$ 3,265,579       3,930       120       11       15       134         ILHM Seattle       \$ 1,222,432       3,453       358       33       46       128         ILHM Silicon Valley       \$ 2,846,360       3,395       181       21       31       123         ILHM Tampa       \$ 658,143       2,892       1082       57       53       173         ILHM Twin Cities       \$ 770,083       3,910       594       24       39       188	ILHM Portland	\$ 707,841	3,360	536	31	45	178
ILHM Salt Lake       \$ 1,272,985       4,534       540       24       36       186         ILHM San Diego       \$ 2,220,322       3,825       1009       68       85       165         ILHM San Francisco       \$ 3,265,579       3,930       120       11       15       134         ILHM Seattle       \$ 1,222,432       3,453       358       33       46       128         ILHM Silicon Valley       \$ 2,846,360       3,395       181       21       31       123         ILHM Tampa       \$ 658,143       2,892       1082       57       53       173         ILHM Twin Cities       \$ 770,083       3,910       594       24       39       188	ILHM Raleigh-Durham	\$ 489,986	2,978	632	22	29	211
ILHM San Diego       \$ 2,220,322       3,825       1009       68       85       165         ILHM San Francisco       \$ 3,265,579       3,930       120       11       15       134         ILHM Seattle       \$ 1,222,432       3,453       358       33       46       128         ILHM Silicon Valley       \$ 2,846,360       3,395       181       21       31       123         ILHM Tampa       \$ 658,143       2,892       1082       57       53       173         ILHM Twin Cities       \$ 770,083       3,910       594       24       39       188	ILHM Sacramento/Tahoe	\$ 863,502	2,748	341	19	32	186 <table-cell-rows></table-cell-rows>
ILHM San Francisco       \$ 3,265,579       3,930       120       11       15       134         ILHM Seattle       \$ 1,222,432       3,453       358       33       46       128         ILHM Silicon Valley       \$ 2,846,360       3,395       181       21       31       123         ILHM Tampa       \$ 658,143       2,892       1082       57       53       173         ILHM Twin Cities       \$ 770,083       3,910       594       24       39       188	ILHM Salt Lake	\$ 1,272,985	4,534	540	24	36	186 <table-cell-rows></table-cell-rows>
ILHM Seattle       \$ 1,222,432       3,453       358       33       46       128         ILHM Silicon Valley       \$ 2,846,360       3,395       181       21       31       123         ILHM Tampa       \$ 658,143       2,892       1082       57       53       173         ILHM Twin Cities       \$ 770,083       3,910       594       24       39       188	ILHM San Diego	\$ 2,220,322	3,825	1009	68	85	165
ILHM Silicon Valley       \$ 2,846,360       3,395       181       21       31       123         ILHM Tampa       \$ 658,143       2,892       1082       57       53       173         ILHM Twin Cities       \$ 770,083       3,910       594       24       39       188	ILHM San Francisco	\$ 3,265,579	3,930	120	11	15	134
ILHM Tampa \$ 658,143 2,892 1082 57 53 173	ILHM Seattle	\$ 1,222,432	3,453	358	33	46	128 🕹
ILHM Twin Cities \$ 770,083 3,910 594 24 39 188	ILHM Silicon Valley	\$ 2,846,360	3,395	181	21	31	123 👚
	ILHM Tampa	\$ 658,143	2,892	1082	57	53	173 🛑 🛶
II HM Ventura \$ 1 584 901 2 775 441 35 43 160 👚	ILHM Twin Cities	\$ 770,083	3,910	594	24	39	188 <table-cell-rows></table-cell-rows>
12.1101 VOILLAID \$ 1,0007,001 2,770 771 00 70 100	ILHM Ventura	\$ 1,584,901	2,775	441	35	43	160

## **About this report**

The Institute for Luxury Home Marketing (ILHM) publishes the ILHM Luxury Homes Market Update reports measuring market conditions for luxury real estate around the country.

The data for this report is calculated from properties on the market in the most expensive zip codes in each region. Zip codes included meet a minimum inventory of homes for sale. The "ILHM National Luxury Composite" data is a weighted average of the data from each region. Statistic "ILHM National Luxury Composite Price" is a statistical representation of the median prices of the most expensive 10 zip codes in the regions measured in this report. Statistic "Absorbed" tracks the number of properties that have come off the market, including sales and other reasons, in the most recent week. Copyright and Disclaimer

All information contained herein is computed by Altos Research LLC for ILHM based on properties currently listed for sale and available publicly. When evaluating a particular property, make sure you use comparable sales data in addition to the market trend information available in this report. The data presented in this report is accurate to the best of our knowledge, but cannot be guaranteed as such. Do not rely on this for accuracy. This report is not a recommendation to buy or to sell real estate. We recommend you work with a licensed real estate agent or broker.

Members of the Institute can find more detailed charts and data in the "Members Only" section of our website: www.LuxuryHomeMarketing.com

## www.luxuryhomemarketing.com

Copyright 2010 Altos Research LLC and The Institute for Luxury Home Marketing